


# Office of Research & Planning

# **Summer 2022 Semester**

# **End-of-Semester Enrollment**

with Comparison to Summer 2021

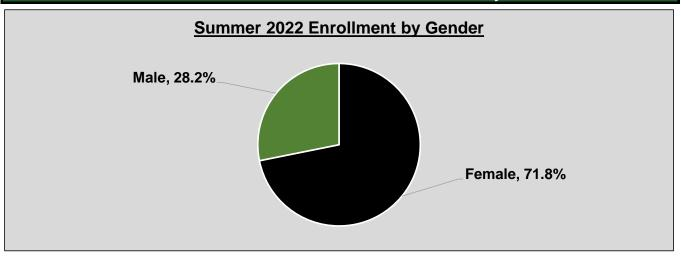


Source: Summer 2022 Semester Statewide Student Profile System (SSPS)

# Table of Contents

Summer 2022 Semester Enrollment Headcount by Gender	3
Summer 2022 Semester Enrollment Headcount by Race	3
Summer 2022 Semester Enrollment Headcount by Age Group	4
Summer 2022 Semester Enrollment Headcount by Full-Tme/Part-Time Status	5
Summer 2022 Semester Enrollment Headcount by Primary Campus/Site	6
Summer 2022 Semester Headcount by Admission Status	6
Summer 2022 Semester Enrollment Headcount by Student Level	6
Summer 2022 Enrollment Semester Course Section Location	7
Summer 2022 Enrollment Semester by Degree/Credential Track	7
Summer 2022 Semester Enrollment Headcount by Division	8
Summer 2022 Semester Enrollment Headcount, Top 10 Declared Majors	8
Summer 2022 Semester Enrollment Headcount by Declared Major	9
Summer 2022 Semester Enrollment Headcount by Zip Code (Top 25 Zip Codes)	11
Summer 2022 Semester Enrollment Headcount by Parish (Top 10 Parishes)	11

### **Enrollment Headcount Summer 2021-Summer 2022 by Gender**

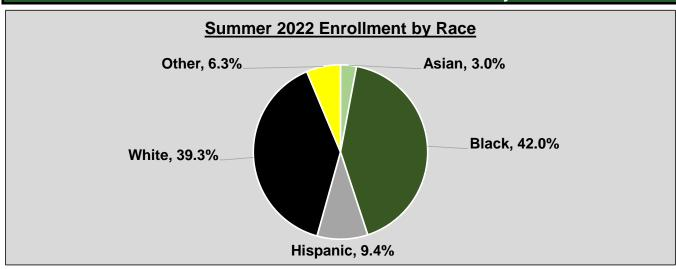


	Summ	Summer 2021	
	Head-	% of	
Gender	count	<u>Total</u>	
Female	3,291	73.1%	
Male	1,213	26.9%	
Total	4504	100.0%	

Summer 2022	
Head-	% of
count	Total
2,988	71.8%
1,171	28.2%
4159	100.0%

2 <u>f</u>	lumber hange	% Change
%	-303	-9.2%
%	-42	-3.5%
%	-345	-7.7%

## **Enrollment Headcount Summer 2021-Summer 2022 by Race**

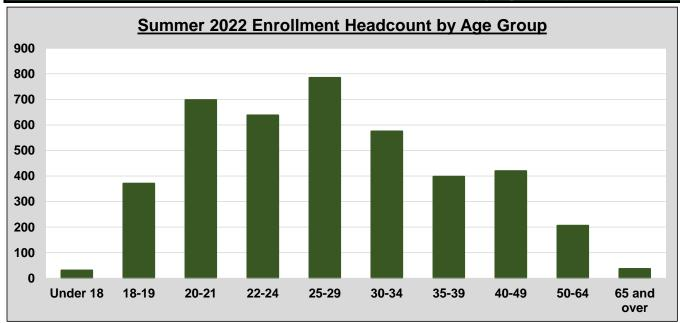


	Summer 2021	
	Head-	% of
Race	count	Total
Asian	136	3.0%
American Indian/Alaskan	17	0.4%
Black	1899	42.2%
Hispanic	459	10.2%
Native Hawaiian/Pacific Islander	101	2.2%
White	1619	35.9%
Foreign/Nonresident Alien	45	1.0%
Race/Ethnicity Unknown	200	4.4%
Two or More Races	28	0.6%
Total	4504	100.0%

Summer 2022	
Head-	% of
count	<u>Total</u>
123	3.0%
18	0.4%
1746	42.0%
391	9.4%
36	0.9%
1636	39.3%
42	1.0%
41	1.0%
126	3.0%
4159	100.0%

Number Change	% Change
-13	-9.6%
1	5.9%
-153	-8.1%
-68	-14.8%
-65	-64.4%
17	1.1%
-3	-6.7%
-159	-79.5%
98	350.0%
-345	-7.7%

## **Enrollment Headcount Summer 2021-Summer 2022 by Age Group**



	Summer 2021	
	Head-	% of
Age	count	<u>Total</u>
Under 18	68	1.5%
18-19	483	10.7%
20-21	673	14.9%
22-24	737	16.4%
25-29	898	19.9%
30-34	669	14.9%
35-39	430	9.5%
40-49	410	9.1%
50-64	127	2.8%
65 and over	9	0.2%
Total	4504	100.0%

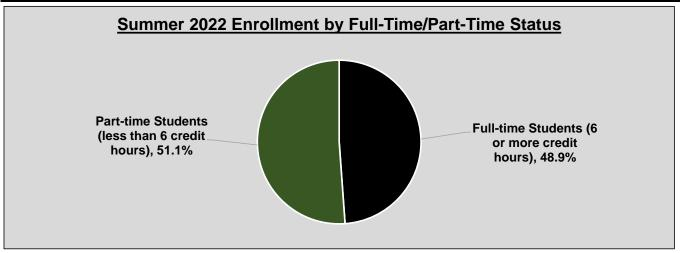
Summer 2022		
Head-	% of	
<u>count</u>	<u>Total</u>	
31	0.7%	
371	8.9%	
698	16.8%	
638	15.3%	
785	18.9%	
575	13.8%	
398	9.6%	
420	10.1%	
206	5.0%	
37	0.9%	
4159	100.0%	

Number Change	% Change
-37	-54.4%
-112	-23.2%
25	3.7%
-99	-13.4%
-113	-12.6%
-94	-14.1%
-32	-7.4%
10	2.4%
79	62.2%
28	311.1%
-345	-7.7%

Average Age	28.3

29.0

## **Enrollment Headcount Summer 2021-Summer 2022 by Full-Time/Part-Time Status**



	Summer 2021	
	Head-	% of
Enrollment Intensity	nent Intensity <u>count</u> <u>To</u>	
Full-time Students (6 or more credit hours)	2307	51.2%
Part-time Students (less than 6 credit hours)	2197	48.8%
Total Credit Enrollment	4504	100.0%

Summer 2022		
Head-	% of	
count	<u>Total</u>	
2032	48.9%	
2127	51.1%	
4159	100.0%	

Number Change	% Change
-275	-11.9%
-70	-3.2%
-345	-7.7%

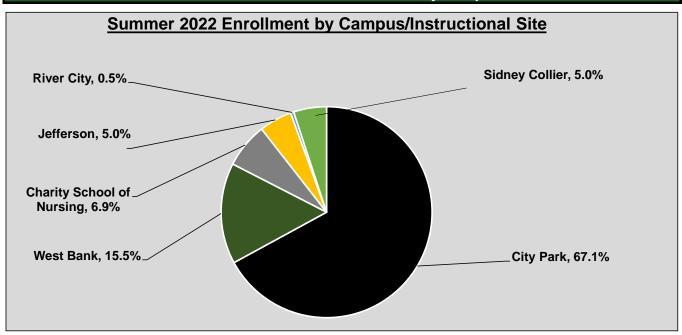
	Summer 2021
Student Credit Hours (SCH)	23612
Full-Time Equivalent (FTE)*	3935
Average SCH Per Student	5.2

Summer 2022
21295
3549
5.1

Number Change	% Change
-2,317	-9.8%
-386	-9.8%
-0.1	-2.3%

<sup>\*</sup>based on 1 FTE = 6 SCH

## Enrollment Headcount Summer 2021-Summer 2022 by Campus/Instructional Site



	Summer 2021	
Primary Campus/Instructional Site of	Head-	% of
Student Domicile	count	<u>Total</u>
City Park	3037	67.4%
West Bank	657	14.6%
Charity School of Nursing	329	7.3%
Jefferson	260	4.6%
River City	14	0.3%
Sidney Collier	207	5.8%
Total	4504	100.0%

Summe	er 2022
Head-	% of
count	Total
2789	67.1%
644	15.5%
287	6.9%
209	5.0%
20	0.5%
210	5.0%
4159	100.0%

Number Change	% Change
-248	-8.2%
-13	-2.0%
-42	-12.8%
-51	-19.6%
6	42.9%
3	1.4%
-345	-7.7%

## **Enrollment Headcount Summer 2021-Summer 2022 by Admission Status**

	Summer 2021	
	Head-	% of
Admission Status	count	<u>Total</u>
First-Time Freshmen	137	3.0%
Transfer Students	292	6.5%
Continuing Students	2773	61.6%
Readmitted Students	500	11.1%
Visiting/Dual-Enrolled Students	802	17.8%
Total	4504	100.0%

Summer 2022		
Head-	% of	
count	<u>Total</u>	
468	11.3%	
209	5.0%	
2400	57.7%	
403	9.7%	
679	16.3%	
4159	100.0%	

Number Change	% Change
331	241.6%
-83	-28.4%
-373	-13.5%
-97	-19.4%
-123	-15.3%
-345	-7.7%

### **Enrollment Headcount Summer 2021-Summer 2022 by Student Level**

	Summer 2021	
	Head-	% of
Classification	count	<u>Total</u>
Freshmen	1254	27.8%
Sophomore	1100	24.4%
Other Undergraduate	2093	46.5%
Preparatory (Dual-Enrolled)	57	1.3%
Total	4504	100.0%

Summer 2022		
Head-	% of	
count	Total	
1289	31.0%	
871	20.9%	
1963	47.2%	
36	0.9%	
4159	100.0%	

Number Change	% Change
35	2.8%
-229	-20.8%
-130	-6.2%
-21	-36.8%
-345	-7.7%

# **Enrollment Headcount Summer 2021-Summer 2022 by Course Section Location**

	Summ	Summer 2021	
Course Section Location (Unique	Head-	% of	
Students Served by Campus/Site)	count	Total	
City Park Campus	260	4.9%	
Online	4724	88.8%	
West Bank	-	-	
Charity School of Nursing	174	3.3%	
Sidney Collier	112	2.1%	
River City	-	-	
Jefferson	50	0.9%	
College Total	5320	100.0%	

Summer 2022			
Head-	% of		
count	Total		
902	19.0%		
3431	72.3%		
124	2.6%		
78	1.6%		
97	2.0%		
46	1.0%		
70	1.5%		
4748	100.0%		

Number Change	% Change
642	246.9%
-1,293	-27.4%
124	100.0%
-96	-55.2%
-15	-13.4%
46	100.0%
20	40.0%
-572	-10.8%

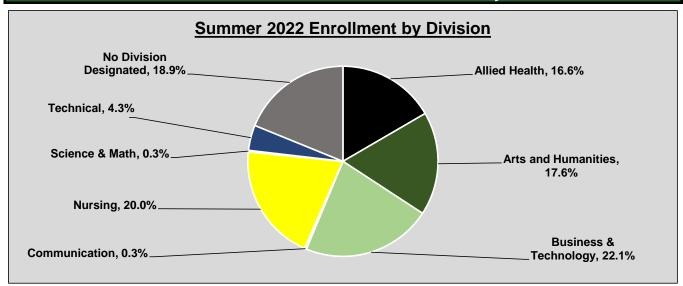
# **Enrollment Headcount Summer 2021-Summer 2022 by Degree/Credential Track**

	Summer 2021	
	Head-	% of
Degree/Credential Track	count	Total
Associate	3054	67.8%
Post-Associate Certificate	80	1.8%
Technical Diploma	219	4.9%
Certificate (of Technical Studies/Applied	331	7.3%
Science/General Studies)	001	7.070
Career and Technical Certificate (CTC)	22	0.5%
Non-Degree-Seeking/Undecided	798	17.7%
College Total	4504	100.0%

Summer 2022		
Head-	% of	
<u>count</u>	Total	
2837	68.2%	
64	1.5%	
157	3.8%	
300	7.2%	
17	0.4%	
784	18.9%	
4159	100.0%	

Number Change	% Change
-217	-7.1%
-16	-20.0%
-62	-28.3%
-31	-9.4%
-5	-22.7%
-14	-1.8%
-345	-7.7%

### **Enrollment Headcount Summer 2021-Summer 2022 by Division**



	Summer 2021	
	Head-	% of
Division	count	<u>Total</u>
Allied Health	832	18.5%
Arts and Humanities	701	15.6%
Business & Technology	847	18.8%
Communication	12	0.3%
Nursing	371	8.2%
Science & Math	845	18.8%
Technical	179	4.0%
No Division Designated	717	15.9%
College Total	4504	100.0%

Summe	Summer 2022		
Head-	% of		
count	<u>Total</u>		
691	16.6%		
732	17.6%		
918	22.1%		
14	0.3%		
830	20.0%		
11	0.3%		
179	4.3%		
784	18.9%		
4159	100.0%		

Number Change	% Change
-141	-16.9%
31	4.4%
71	8.4%
2	16.7%
459	123.7%
-834	-98.7%
0	0.0%
67	9.3%
-345	-7.7%

Top 10 Declared Majors, Summer Semester 2022 (Does Not Distinguish Active from Declared Majors)

	Summer 2022	
	Head-	% of
Top 10 Declared Majors	count	<u>Total</u>
1. Nursing	745	17.9%
2. General Studies	294	7.1%
3. Business & Management	240	5.8%
4. Business Administration	212	5.1%
5. Radiologic Technology	183	4.4%
6. Accounting	123	3.0%
7. Louisiana Transfer Associate of Arts	116	2.8%
8. Criminal Justice	115	2.8%
9. Practical Nursing	86	2.1%
10. Computer Information Technology	77	1.9%

## Enrollment Headcount Summer 2021-Summer 2022 by Major (Does Not Distinguish Active from **Declared Majors**)

Major         Head-count         % of Total           A+ Certification         1         0.0%           Accounting         126         2.8%           American Sign Language Interpreting         12         0.3%           Architectural/Design Construction Technology         23         0.5%           Auto Cad         5         0.1%           Banking & Lending Assistant         1         0.0%           Barber-Styling         25         0.6%           Business & Management         202         4.5%           Business Administration         147         3.3%           Business Systems Design         -         -           Care & Development Of Young Children         58         1.3%           Certified Nursing Assistant (CNA)         3         0.1%           Corlified Nursing Assistant (CNA)         3         0.1%           Colud Computing         5         0.1%           Computer Network Technician (CNA)         3         0.1%           Computer Aided Design And Drafting         11         0.2%           Computer Network Technician/Technology         77         1.7%           Computer Network Technician/Technology         21         0.5%           Computer/Electronics Service T		Summ	er 2021
A+ Certification         1         0.0%           Accounting         126         2.8%           American Sign Language Interpreting         12         0.3%           Architectural/Design Construction Technology         23         0.5%           Auto Cad         5         0.1%           Banking & Lending Assistant         1         0.0%           Barber-Styling         25         0.6%           Business & Management         202         4.5%           Business Administration         147         3.3%           Business Administration         147         3.3%           Business Systems Design         -         -           Care & Development Of Young Children         58         1.3%           Certified Nursing Assistant (CNA)         3         0.1%           Civil & Construction Applied Engineering Tech.         16         0.4%           Cloud Computing         5         0.1%           Computer Aided Design And Drafting         11         0.2%           Computer Network Technician/Technology         77         1.7%           Computer Network Technician/Technology         21         0.3%           Cosmetology         40         0.9%           Criminal Justice <t< th=""><th></th><th>Head-</th><th>% of</th></t<>		Head-	% of
Accounting         126         2.8%           American Sign Language Interpreting         12         0.3%           Architectural/Design Construction Technology         23         0.5%           Auto Cad         5         0.1%           Banking & Lending Assistant         1         0.0%           Barber-Styling         25         0.6%           Business & Management         202         4.5%           Business Administration         147         3.3%           Business Administration         147         3.3%           Business Systems Design         -         -           Care & Development Of Young Children         58         1.3%           Certified Nursing Assistant (CNA)         3         0.1%           Civil & Construction Applied Engineering Tech.         16         0.4%           Cloud Computing         5         0.1%           Computer Aided Design And Drafting         11         0.2%           Computer Information Technology         77         1.7%           Computer Network Technician/Technology         21         0.5%           Computer Network Technician/Technology         21         0.5%           Computer Network Technician/Technology         20         0.3%		count	<u>Total</u>
American Sign Language Interpreting         12         0.3%           Architectural/Design Construction Technology         23         0.5%           Auto Cad         5         0.1%           Banking & Lending Assistant         1         0.0%           Business & Management         202         4.5%           Business Administration         147         3.3%           Business Systems Design         -         -           Care & Development Of Young Children         58         1.3%           Certified Nursing Assistant (CNA)         3         0.1%           Civil & Construction Applied Engineering Tech.         16         0.4%           Cloud Computing         5         0.1%           Computer Aided Design And Drafting         11         0.2%           Computer Information Technology         77         1.7%           Computer Network Technician/Technology         21         0.5%           Computer/Electronics Service Technology         12         0.3%           Cosmetology         40         0.9%           Criminal Justice         86         1.9%           Culinary Arts/Management         47         1.0%           Electrical-Electronics Engineering Tech.         24         0.5%      <	A+ Certification	1	0.0%
Architectural/Design Construction Technology         23         0.5%           Auto Cad         5         0.1%           Banking & Lending Assistant         1         0.0%           Barber-Styling         25         0.6%           Business & Management         202         4.5%           Business Systems Design         -         -           Care & Development Of Young Children         58         1.3%           Certified Nursing Assistant (CNA)         3         0.1%           Civil & Construction Applied Engineering Tech.         16         0.4%           Cloud Computing         5         0.1%           Computer Aided Design And Drafting         11         0.2%           Computer Information Technology         77         1.7%           Computer Network Technician/Technology         21         0.5%           Computer/Electronics Service Technology         12         0.3%           Cosmetology         40         0.9%           Criminal Justice         86         1.9%           Culinary Arts/Management         47         1.0%           Diagital Photography         6         0.13%           Electrician         29         0.6%           Electrician         -		126	2.8%
Auto Cad   5	American Sign Language Interpreting	12	0.3%
Banking & Lending Assistant         1         0.0%           Barber-Styling         25         0.6%           Business & Management         202         4.5%           Business Administration         147         3.3%           Business Systems Design         -         -           Care & Development Of Young Children         58         1.3%           Certified Nursing Assistant (CNA)         3         0.1%           Civil & Construction Applied Engineering Tech.         16         0.4%           Cloud Computing         5         0.1%           Computer Aided Design And Drafting         11         0.2%           Computer Information Technology         77         1.7%           Computer Network Technician/Technology         21         0.5%           Computer/Electronics Service Technology         12         0.3%           Computer Network Technology         12         0.3%           Corimial Justice         0.0	Architectural/Design Construction Technology	23	0.5%
Barber-Styling         25         0.6%           Business & Management         202         4.5%           Business Administration         147         3.3%           Business Systems Design         -         -           Care & Development Of Young Children         58         1.3%           Certified Nursing Assistant (CNA)         3         0.1%           Civil & Construction Applied Engineering Tech.         16         0.4%           Cloud Computing         5         0.1%           Computer Aided Design And Drafting         11         0.2%           Computer Information Technology         77         1.7%           Computer Network Technician/Technology         21         0.3%           Computer/Electronics Service Technology         12         0.3%           Cosmetology         40         0.9%           Criminal Justice         86         1.9%           Culinary Arts/Management         47         1.0%           Digital Photography         6         0.13%           Electrical-Electronics Engineering Tech.         24         0.5%           Electrician         29         0.6%           Electrician         29         0.6%           Electrician         29	Auto Cad	5	0.1%
Business & Management         202         4.5%           Business Administration         147         3.3%           Business Systems Design         -         -           Care & Development Of Young Children         58         1.3%           Certified Nursing Assistant (CNA)         3         0.1%           Civil & Construction Applied Engineering Tech.         16         0.4%           Cloud Computing         5         0.1%           Computer Aided Design And Drafting         11         0.2%           Computer Information Technology         77         1.7%           Computer Network Technician/Technology         21         0.5%           Computer/Electronics Service Technology         12         0.3%           Cosmetology         40         0.9%           Criminal Justice         86         1.9%           Culinary Arts/Management         47         1.0%           Diagnostic Medical Sonography         4         1.0%           Digital Photography         6         0.13%           Electrical-Electronics Engineering Tech.         24         0.5%           Electric Line Technician         -         -           Electrician         29         0.6%           Electrician	Banking & Lending Assistant	1	0.0%
Business Administration Business Systems Design Care & Development Of Young Children Certified Nursing Assistant (CNA) Certified Nursing Assistant (CNA) Civil & Construction Applied Engineering Tech. Cloud Computing 5 0.1% Computer Aided Design And Drafting Computer Information Technology Computer Network Technician/Technology Cosmetology Cosmetology Cosmetology Cosmetology Cosmetology Computer/Electronics Service Technology Computer/Ais/Management Unional Justice Culinary Arts/Management Diagnostic Medical Sonography Digital Photography Electrical-Electronics Engineering Tech. Electrical-Electronics Engineering Tech. Electric Line Technician Electrocardiograph (EKG) Technician Emt-Basic Auolinary Entrepreneurship Fire Science Technician/Technology Funeral Service/Education General Studies Health Information Technology Heating, Ventilation, & Air Conditioning (HVAC) Information Technology Information Technology Information Technology Louisiana Transfer Associate of Science Massage Therapy Medical Coding Medical Laboratory Technician Medical Registration Specialist Medical Registration Specialist Medical Registration Specialist Motor Vehicle Technology Diagnostic Medical Laboratory Technology Medical Laboratory Technology Diagnostic Medical Laboratory Technology Medical Laboratory Technology Medical Laboratory Technology Medical Registration Specialist Motor Vehicle Technology Diagnostic Medical Laboratory Technology Medical Coding Medical Laboratory Technology Motor Vehicle Technology Diagnostic Medical Laboratory Technology Medical Coding Medical Laboratory Technology Medical Coding Medical Laboratory Technology Medical Coding Medical Laboratory Technology Diagnostic Medical Laboratory Te	Barber-Styling	25	0.6%
Business Systems Design	Business & Management	202	4.5%
Care & Development Of Young Children581.3%Certified Nursing Assistant (CNA)30.1%Civil & Construction Applied Engineering Tech.160.4%Cloud Computing50.1%Computer Aided Design And Drafting110.2%Computer Information Technology771.7%Computer Network Technician/Technology210.5%Computer/Electronics Service Technology120.3%Cosmetology400.9%Criminal Justice861.9%Culinary Arts/Management471.0%Diagnostic Medical Sonography441.0%Digital Photography60.13%Electrical-Electronics Engineering Tech.240.5%Electric Line TechnicianElectric Line TechnicianEnglish as a Second LanguageEntrepreneurship100.2%Fire Science Technician/Technology200.4%Funeral Service/Education431.0%General Studies3497.7%Health Information Technology280.6%Heating, Ventilation, & Air Conditioning (HVAC)270.6%Hospitality Management190.4%Human Resources Assistant60.1%Industrial Maintenance Technology20.04%Information Security/Assurance20.04%Information Technology SupportInstrumentation And Control170.4%Louisiana	Business Administration	147	3.3%
Certified Nursing Assistant (CNA)         3         0.1%           Civil & Construction Applied Engineering Tech.         16         0.4%           Cloud Computing         5         0.1%           Computer Aided Design And Drafting         11         0.2%           Computer Information Technology         77         1.7%           Computer Network Technician/Technology         21         0.5%           Computer/Electronics Service Technology         12         0.3%           Computer/Electronics Service Technology         12         0.3%           Cosmetology         40         0.9%           Criminal Justice         86         1.9%           Culinary Arts/Management         47         1.0%           Diagnostic Medical Sonography         44         1.0%           Digital Photography         6         0.13%           Electrical-Electronics Engineering Tech.         24         0.5%           Electrician         29         0.6%           Electrical-Electronics Engineering Tech.         24         0.5%           Electrical         1         0.0%           Electrical         1         0.0%           Electrical         1         0.0%           English as a Second Language <td>Business Systems Design</td> <td>1</td> <td>-</td>	Business Systems Design	1	-
Civil & Construction Applied Engineering Tech.         16         0.4%           Cloud Computing         5         0.1%           Computer Aided Design And Drafting         11         0.2%           Computer Information Technology         77         1.7%           Computer Network Technician/Technology         21         0.5%           Computer/Electronics Service Technology         12         0.3%           Computer/Electronics Service Technology         12         0.3%           Computer/Electronics Service Technology         12         0.3%           Computer/Electronics Service Technology         40         0.9%           Computer/Electronics Service Technology         40         0.9%           Computer/Electronics Service Technology         40         0.9%           Culinary Arts/Management         47         1.0%           Diagnostic Medical Sonography         44         1.0%           Diigital Photography         6         0.13%           Electrical-Electronics Engineering Tech.         24         0.5%           Electrician         29         0.6%           Electrician         1         0.0%           Electrician         1         0.0%           English as a Second Language         -	Care & Development Of Young Children	58	1.3%
Cloud Computing         5         0.1%           Computer Aided Design And Drafting         11         0.2%           Computer Information Technology         77         1.7%           Computer Network Technician/Technology         21         0.5%           Computer/Electronics Service Technology         12         0.3%           Computer/Electronics Service Technology         40         0.9%           Criminal Justice         86         1.9%           Culinary Arts/Management         47         1.0%           Diagnostic Medical Sonography         44         1.0%           Diagnostic Medical Sonography         6         0.13%           Electrical-Electronics Engineering Tech.         24         0.5%           Electrical-Electronics Engineering Tech.         24         0.5%           Electrical-Electronics Engineering Tech.         29         0.6%           Electrical-Electronic Engineering Tech.         29         0.6%	Certified Nursing Assistant (CNA)	3	0.1%
Computer Aided Design And Drafting Computer Information Technology Computer Information Technology Computer Network Technician/Technology Computer/Electronics Service Technology Cosmetology Cosmetology Criminal Justice B6 1.9% Culinary Arts/Management Diagnostic Medical Sonography Digital Photography Electrical-Electronics Engineering Tech. Electrical-Electronics Engineering Tech. Electrical-Electronics Engineering Tech. Electrical-Electronics Engineering Tech. Electricarn Electrocardiograph (EKG) Technician English as a Second Language Entrepreneurship Tire Science Technician/Technology Eneral Studies Health Information Technology Heating, Ventilation, & Air Conditioning (HVAC) English Management Human Resources Assistant Industrial Maintenance Technology Information Technology Louisiana Transfer Associate of Science Massage Therapy Medical Laboratory Technology Medical Laboratory Technology Medical Registration Specialist Medical Registration Specialist Montor Vehicle Technology Medical Registration Specialist Montor Vehicle Technology Medical Registration Specialist Montor Vehicle Technology Medical Coding Medical Registration Specialist Montor Vehicle Technology Medical Coding Medical Registration Specialist Montor Vehicle Technology Medical Coding Medical Federal Dasser  10.9% Motor Vehicle Technology Medical Coding	Civil & Construction Applied Engineering Tech.	16	0.4%
Computer Information Technology Computer Network Technician/Technology Computer/Electronics Service Technology Cosmetology Cosmetology Criminal Justice B6 1.9% Culinary Arts/Management Diagnostic Medical Sonography Digital Photography Electrical-Electronics Engineering Tech. Electrician Electrical Electronics Engineering Tech. Electric Line Technician Electrocardiograph (EKG) Technician Emtrepreneurship Fire Science Technician/Technology Funeral Service/Education General Studies Health Information Technology Heating, Ventilation, & Air Conditioning (HVAC) Engisty Management Human Resources Assistant Industrial Maintenance Technology Information Technology Support Instrumentation And Control Logistics Technology Louisiana Transfer Associate of Science Massage Therapy Medical Coding Medical Laboratory Technology Medical Laboratory Technology Medical Laboratory Technology Medical Registration Specialist Montor Vehicle Technology Medical Registration Specialist Montor Vehicle Technology Medical Registration Specialist Montor Vehicle Technology Medical Coding Medical Registration Specialist Montor Vehicle Technology Louisiana Transfer Aspocialist Montor Vehicle Technology Medical Coding Medical Laboratory Technician Montor Vehicle Technology Medical Coding	Cloud Computing	5	0.1%
Computer Network Technician/Technology         21         0.5%           Computer/Electronics Service Technology         12         0.3%           Cosmetology         40         0.9%           Criminal Justice         86         1.9%           Culinary Arts/Management         47         1.0%           Diagnostic Medical Sonography         44         1.0%           Digital Photography         6         0.13%           Electrical-Electronics Engineering Tech.         24         0.5%           Electrical-Electronics Engineering Tech.         24         0.5%           Electrical-Electronics Engineering Tech.         29         0.6%           Electrical-Electronician         -         -           Electrical-Electronician         1         0.0%           Electrical-Electronician         1         0.0%           Electrical-Electronician/Electronician         1         0.0%           Electrical-Electronician/Electronician         1         0.0%           Emission         4         0.1%           English as a Second Language         -         -           Entrepreneurship         10         0.2%           Fire Science Technician/Technology         20         0.4%           Fungr	Computer Aided Design And Drafting	11	0.2%
Computer/Electronics Service Technology         12         0.3%           Cosmetology         40         0.9%           Criminal Justice         86         1.9%           Culinary Arts/Management         47         1.0%           Diagnostic Medical Sonography         44         1.0%           Digital Photography         6         0.13%           Electrical-Electronics Engineering Tech.         24         0.5%           Electrical Fectnoician         29         0.6%           Electric Line Technician         -         -           Electrocardiograph (EKG) Technician         1         0.0%           EMT-Basic         4         0.1%           English as a Second Language         -         -           Entrepreneurship         10         0.2%           Fire Science Technician/Technology         20         0.4%           Funeral Studies         349         7.7%           Health Information Technology         28         0.6%           Heating, Ventilation, & Air Conditioning (HVAC)         27         0.6%           Hospitality Management         19         0.4%           Human Resources Assistant         6         0.1%           Information Technology Support	Computer Information Technology	77	
Cosmetology         40         0.9%           Criminal Justice         86         1.9%           Culinary Arts/Management         47         1.0%           Diagnostic Medical Sonography         44         1.0%           Digital Photography         6         0.13%           Electrical-Electronics Engineering Tech.         24         0.5%           Electrical-Electronics Engineering Tech.         29         0.6%           Electrical Electronician         -         -           Electric Line Technician         -         -           Electrocardiograph (EKG) Technician         1         0.0%           EMT-Basic         4         0.1%           English as a Second Language         -         -           Entrepreneurship         10         0.2%           Fire Science Technician/Technology         20         0.4%           Funeral Service/Education         43         1.0%           General Studies         349         7.7%           Health Information Technology         28         0.6%           Heating, Ventilation, & Air Conditioning (HVAC)         27         0.6%           Hospitality Management         19         0.4%           Human Resources Assistant         6 <td>Computer Network Technician/Technology</td> <td>21</td> <td>0.5%</td>	Computer Network Technician/Technology	21	0.5%
Criminal Justice Culinary Arts/Management Diagnostic Medical Sonography Digital Photography Electrical-Electronics Engineering Tech. Electrician Electric Line Technician Electrocardiograph (EKG) Technician Entrepreneurship Entrepreneurship Entre Science Technician/Technology Enatl Information Technology Heating, Ventilation, & Air Conditioning (HVAC) Electing Management Human Resources Assistant Endustrial Maintenance Technology Information Technology Entrementation And Control Entrementation And Control Entrementation And Control Entrementation And Coding Entrementation Electronic Apprentice  Massage Therapy Medical Laboratory Technology  Medical Registration Specialist Motor Vehicle Technology Dougle Dougle Code Entrementation Entrementation Entrementation And Code Entrementation Entrementation Entrementation And Control Entrementation And	Computer/Electronics Service Technology	12	0.3%
Culinary Arts/Management         47         1.0%           Diagnostic Medical Sonography         44         1.0%           Digital Photography         6         0.13%           Electrical-Electronics Engineering Tech.         24         0.5%           Electrician         29         0.6%           Electric Line Technician         -         -           Electrocardiograph (EKG) Technician         1         0.0%           EMT-Basic         4         0.1%           Emlish as a Second Language         -         -           Entrepreneurship         10         0.2%           Fire Science Technician/Technology         20         0.4%           Fire Science Technician/Technology         20         0.4%           Funeral Service/Education         43         1.0%           General Studies         349         7.7%           Health Information Technology         28         0.6%           Heating, Ventilation, & Air Conditioning (HVAC)         27         0.6%           Hospitality Management         19         0.4%           Human Resources Assistant         6         0.1%           Information Security/Assurance         2         0.04%           Information Technology Support		40	0.9%
Diagnostic Medical Sonography Digital Photography Electrical-Electronics Engineering Tech. Electrician Electrician Electrocardiograph (EKG) Technician Electrocardiograph (EKG) Technician EMT-Basic Entrepreneurship Entrepreneurs	Criminal Justice	86	1.9%
Digital Photography60.13%Electrical-Electronics Engineering Tech.240.5%Electrician290.6%Electric Line TechnicianElectrocardiograph (EKG) Technician10.0%EMT-Basic40.1%English as a Second LanguageEntrepreneurship100.2%Fire Science Technician/Technology200.4%Funeral Service/Education431.0%General Studies3497.7%Health Information Technology280.6%Heating, Ventilation, & Air Conditioning (HVAC)270.6%Hospitality Management190.4%Human Resources Assistant60.1%Industrial Maintenance Technology20.04%Information Security/Assurance20.04%Information Technology SupportInstrumentation And Control170.4%Logistics Technology30.1%Louisiana Transfer Associate of Science831.8%Louisiana Transfer Associate of Science831.8%Louisiana Transfer Associate of Arts781.7%Marine/Maintenance Electronic ApprenticeMassage Therapy150.3%Medical Laboratory Technician360.8%Medical Registration Specialist150.3%Motor Vehicle Technology260.6%	Culinary Arts/Management	47	1.0%
Electrical-Electronics Engineering Tech.         24         0.5%           Electrician         29         0.6%           Electric Line Technician         -         -           Electrocardiograph (EKG) Technician         1         0.0%           EMT-Basic         4         0.1%           English as a Second Language         -         -           Entrepreneurship         10         0.2%           Fire Science Technician/Technology         20         0.4%           Funeral Service/Education         43         1.0%           General Studies         349         7.7%           Health Information Technology         28         0.6%           Heating, Ventilation, & Air Conditioning (HVAC)         27         0.6%           Hospitality Management         19         0.4%           Human Resources Assistant         6         0.1%           Industrial Maintenance Technology         2         0.04%           Information Security/Assurance         2         0.04%           Information Technology Support         -         -           Instrumentation And Control         17         0.4%           Louisiana Transfer Associate of Science         83         1.8%           Louisiana Transfe		44	1.0%
Electric Line Technician         -         -           Electrocardiograph (EKG) Technician         1         0.0%           EMT-Basic         4         0.1%           English as a Second Language         -         -           Entrepreneurship         10         0.2%           Fire Science Technician/Technology         20         0.4%           Funeral Service/Education         43         1.0%           General Studies         349         7.7%           Health Information Technology         28         0.6%           Heating, Ventilation, & Air Conditioning (HVAC)         27         0.6%           Hospitality Management         19         0.4%           Human Resources Assistant         6         0.1%           Industrial Maintenance Technology         2         0.04%           Information Security/Assurance         2         0.04%           Information Technology Support         -         -           Instrumentation And Control         17         0.4%           Louisiana Transfer Associate of Science         83         1.8%           Louisiana Transfer Associate of Arts         78         1.7%           Marine/Maintenance Electronic Apprentice         -         -	Digital Photography	6	0.13%
Electric Line Technician  Electrocardiograph (EKG) Technician  EMT-Basic  English as a Second Language  Entrepreneurship  Fire Science Technician/Technology  Funeral Service/Education  General Studies  Health Information Technology  Heating, Ventilation, & Air Conditioning (HVAC)  Hospitality Management  Human Resources Assistant  Industrial Maintenance Technology  Information Security/Assurance  Information Technology Support  Instrumentation And Control  Logistics Technology  Augustical Maintenance Electronic Apprentice  Marine/Maintenance Electronic Apprentice  Marine/Maintenance Technology  Medical Coding  Medical Registration Specialist  Motor Vehicle Technology  10.00%  1	Electrical-Electronics Engineering Tech.	24	0.5%
Electrocardiograph (EKG) Technician         1         0.0%           EMT-Basic         4         0.1%           English as a Second Language         -         -           Entrepreneurship         10         0.2%           Fire Science Technician/Technology         20         0.4%           Funeral Service/Education         43         1.0%           General Studies         349         7.7%           Health Information Technology         28         0.6%           Heating, Ventilation, & Air Conditioning (HVAC)         27         0.6%           Hospitality Management         19         0.4%           Human Resources Assistant         6         0.1%           Industrial Maintenance Technology         2         0.04%           Information Security/Assurance         2         0.04%           Information Technology Support         -         -           Instrumentation And Control         17         0.4%           Logistics Technology         3         0.1%           Louisiana Transfer Associate of Science         83         1.8%           Louisiana Transfer Associate of Arts         78         1.7%           Marine/Maintenance Electronic Apprentice         -         -           <	Electrician	29	0.6%
EMT-Basic         4         0.1%           English as a Second Language         -         -           Entrepreneurship         10         0.2%           Fire Science Technician/Technology         20         0.4%           Funeral Service/Education         43         1.0%           General Studies         349         7.7%           Health Information Technology         28         0.6%           Heating, Ventilation, & Air Conditioning (HVAC)         27         0.6%           Hospitality Management         19         0.4%           Human Resources Assistant         6         0.1%           Industrial Maintenance Technology         2         0.04%           Information Security/Assurance         2         0.04%           Information Technology Support         -         -           Instrumentation And Control         17         0.4%           Logistics Technology         3         0.1%           Louisiana Transfer Associate of Science         83         1.8%           Louisiana Transfer Associate of Arts         78         1.7%           Marine/Maintenance Electronic Apprentice         -         -           Medical Coding         41         0.9%           Medical Laborator	Electric Line Technician	-	-
English as a Second Language         -         -           Entrepreneurship         10         0.2%           Fire Science Technician/Technology         20         0.4%           Funeral Service/Education         43         1.0%           General Studies         349         7.7%           Health Information Technology         28         0.6%           Heating, Ventilation, & Air Conditioning (HVAC)         27         0.6%           Hospitality Management         19         0.4%           Human Resources Assistant         6         0.1%           Industrial Maintenance Technology         2         0.04%           Information Security/Assurance         2         0.04%           Information Technology Support         -         -           Instrumentation And Control         17         0.4%           Logistics Technology         3         0.1%           Louisiana Transfer Associate of Science         83         1.8%           Louisiana Transfer Associate of Arts         78         1.7%           Marine/Maintenance Electronic Apprentice         -         -           Medical Coding         41         0.9%           Medical Laboratory Technician         36         0.8%	Electrocardiograph (EKG) Technician	1	0.0%
Entrepreneurship         10         0.2%           Fire Science Technician/Technology         20         0.4%           Funeral Service/Education         43         1.0%           General Studies         349         7.7%           Health Information Technology         28         0.6%           Heating, Ventilation, & Air Conditioning (HVAC)         27         0.6%           Hospitality Management         19         0.4%           Human Resources Assistant         6         0.1%           Industrial Maintenance Technology         2         0.04%           Information Security/Assurance         2         0.04%           Information Technology Support         -         -           Instrumentation And Control         17         0.4%           Logistics Technology         3         0.1%           Louisiana Transfer Associate of Science         83         1.8%           Louisiana Transfer Associate of Arts         78         1.7%           Marine/Maintenance Electronic Apprentice         -         -           Medical Coding         41         0.9%           Medical Laboratory Technician         36         0.8%           Medical Registration Specialist         15         0.3%	EMT-Basic	4	0.1%
Fire Science Technician/Technology         20         0.4%           Funeral Service/Education         43         1.0%           General Studies         349         7.7%           Health Information Technology         28         0.6%           Heating, Ventilation, & Air Conditioning (HVAC)         27         0.6%           Hospitality Management         19         0.4%           Human Resources Assistant         6         0.1%           Industrial Maintenance Technology         2         0.04%           Information Security/Assurance         2         0.04%           Information Technology Support         -         -           Instrumentation And Control         17         0.4%           Logistics Technology         3         0.1%           Louisiana Transfer Associate of Science         83         1.8%           Louisiana Transfer Associate of Arts         78         1.7%           Marine/Maintenance Electronic Apprentice         -         -           Medical Coding         41         0.9%           Medical Laboratory Technician         36         0.8%           Medical Registration Specialist         15         0.3%           Motor Vehicle Technology         26         0.6% </td <td>English as a Second Language</td> <td>-</td> <td>-</td>	English as a Second Language	-	-
Funeral Service/Education         43         1.0%           General Studies         349         7.7%           Health Information Technology         28         0.6%           Heating, Ventilation, & Air Conditioning (HVAC)         27         0.6%           Hospitality Management         19         0.4%           Human Resources Assistant         6         0.1%           Industrial Maintenance Technology         2         0.04%           Information Security/Assurance         2         0.04%           Information Technology Support         -         -           Instrumentation And Control         17         0.4%           Logistics Technology         3         0.1%           Louisiana Transfer Associate of Science         83         1.8%           Louisiana Transfer Associate of Arts         78         1.7%           Marine/Maintenance Electronic Apprentice         -         -           Medical Coding         41         0.9%           Medical Laboratory Technician         36         0.8%           Medical Registration Specialist         15         0.3%           Motor Vehicle Technology         26         0.6%	Entrepreneurship	10	0.2%
General Studies         349         7.7%           Health Information Technology         28         0.6%           Heating, Ventilation, & Air Conditioning (HVAC)         27         0.6%           Hospitality Management         19         0.4%           Human Resources Assistant         6         0.1%           Industrial Maintenance Technology         2         0.04%           Information Security/Assurance         2         0.04%           Information Technology Support         -         -           Instrumentation And Control         17         0.4%           Logistics Technology         3         0.1%           Louisiana Transfer Associate of Science         83         1.8%           Louisiana Transfer Associate of Arts         78         1.7%           Marine/Maintenance Electronic Apprentice         -         -           Medical Coding         41         0.9%           Medical Laboratory Technician         36         0.8%           Medical Registration Specialist         15         0.3%           Motor Vehicle Technology         26         0.6%	Fire Science Technician/Technology	20	0.4%
Health Information Technology         28         0.6%           Heating, Ventilation, & Air Conditioning (HVAC)         27         0.6%           Hospitality Management         19         0.4%           Human Resources Assistant         6         0.1%           Industrial Maintenance Technology         2         0.04%           Information Security/Assurance         2         0.04%           Information Technology Support         -         -           Instrumentation And Control         17         0.4%           Logistics Technology         3         0.1%           Louisiana Transfer Associate of Science         83         1.8%           Louisiana Transfer Associate of Arts         78         1.7%           Marine/Maintenance Electronic Apprentice         -         -           Medical Coding         41         0.9%           Medical Laboratory Technician         36         0.8%           Medical Registration Specialist         15         0.3%           Motor Vehicle Technology         26         0.6%	Funeral Service/Education	43	1.0%
Heating, Ventilation, & Air Conditioning (HVAC)         27         0.6%           Hospitality Management         19         0.4%           Human Resources Assistant         6         0.1%           Industrial Maintenance Technology         2         0.04%           Information Security/Assurance         2         0.04%           Information Technology Support         -         -           Instrumentation And Control         17         0.4%           Logistics Technology         3         0.1%           Louisiana Transfer Associate of Science         83         1.8%           Louisiana Transfer Associate of Arts         78         1.7%           Marine/Maintenance Electronic Apprentice         -         -           Medical Coding         41         0.9%           Medical Laboratory Technician         36         0.8%           Medical Registration Specialist         15         0.3%           Motor Vehicle Technology         26         0.6%		349	7.7%
Hospitality Management         19         0.4%           Human Resources Assistant         6         0.1%           Industrial Maintenance Technology         2         0.04%           Information Security/Assurance         2         0.04%           Information Technology Support         -         -           Instrumentation And Control         17         0.4%           Logistics Technology         3         0.1%           Louisiana Transfer Associate of Science         83         1.8%           Louisiana Transfer Associate of Arts         78         1.7%           Marine/Maintenance Electronic Apprentice         -         -           Massage Therapy         15         0.3%           Medical Coding         41         0.9%           Medical Laboratory Technician         36         0.8%           Medical Registration Specialist         15         0.3%           Motor Vehicle Technology         26         0.6%	Health Information Technology	28	0.6%
Human Resources Assistant         6         0.1%           Industrial Maintenance Technology         2         0.04%           Information Security/Assurance         2         0.04%           Information Technology Support         -         -           Instrumentation And Control         17         0.4%           Logistics Technology         3         0.1%           Louisiana Transfer Associate of Science         83         1.8%           Louisiana Transfer Associate of Arts         78         1.7%           Marine/Maintenance Electronic Apprentice         -         -           Massage Therapy         15         0.3%           Medical Coding         41         0.9%           Medical Laboratory Technician         36         0.8%           Medical Registration Specialist         15         0.3%           Motor Vehicle Technology         26         0.6%	Heating, Ventilation, & Air Conditioning (HVAC)	27	0.6%
Industrial Maintenance Technology         2         0.04%           Information Security/Assurance         2         0.04%           Information Technology Support         -         -           Instrumentation And Control         17         0.4%           Logistics Technology         3         0.1%           Louisiana Transfer Associate of Science         83         1.8%           Louisiana Transfer Associate of Arts         78         1.7%           Marine/Maintenance Electronic Apprentice         -         -           Massage Therapy         15         0.3%           Medical Coding         41         0.9%           Medical Laboratory Technician         36         0.8%           Medical Registration Specialist         15         0.3%           Motor Vehicle Technology         26         0.6%	Hospitality Management	19	0.4%
Information Security/Assurance         2         0.04%           Information Technology Support         -         -           Instrumentation And Control         17         0.4%           Logistics Technology         3         0.1%           Louisiana Transfer Associate of Science         83         1.8%           Louisiana Transfer Associate of Arts         78         1.7%           Marine/Maintenance Electronic Apprentice         -         -           Massage Therapy         15         0.3%           Medical Coding         41         0.9%           Medical Laboratory Technician         36         0.8%           Medical Registration Specialist         15         0.3%           Motor Vehicle Technology         26         0.6%	Human Resources Assistant	6	0.1%
Information Technology Support         -         -           Instrumentation And Control         17         0.4%           Logistics Technology         3         0.1%           Louisiana Transfer Associate of Science         83         1.8%           Louisiana Transfer Associate of Arts         78         1.7%           Marine/Maintenance Electronic Apprentice         -         -           Massage Therapy         15         0.3%           Medical Coding         41         0.9%           Medical Laboratory Technician         36         0.8%           Medical Registration Specialist         15         0.3%           Motor Vehicle Technology         26         0.6%	Industrial Maintenance Technology	2	0.04%
Instrumentation And Control         17         0.4%           Logistics Technology         3         0.1%           Louisiana Transfer Associate of Science         83         1.8%           Louisiana Transfer Associate of Arts         78         1.7%           Marine/Maintenance Electronic Apprentice         -         -           Massage Therapy         15         0.3%           Medical Coding         41         0.9%           Medical Laboratory Technician         36         0.8%           Medical Registration Specialist         15         0.3%           Motor Vehicle Technology         26         0.6%	Information Security/Assurance	2	0.04%
Logistics Technology         3         0.1%           Louisiana Transfer Associate of Science         83         1.8%           Louisiana Transfer Associate of Arts         78         1.7%           Marine/Maintenance Electronic Apprentice         -         -           Massage Therapy         15         0.3%           Medical Coding         41         0.9%           Medical Laboratory Technician         36         0.8%           Medical Registration Specialist         15         0.3%           Motor Vehicle Technology         26         0.6%	Information Technology Support	-	-
Louisiana Transfer Associate of Science         83         1.8%           Louisiana Transfer Associate of Arts         78         1.7%           Marine/Maintenance Electronic Apprentice         -         -           Massage Therapy         15         0.3%           Medical Coding         41         0.9%           Medical Laboratory Technician         36         0.8%           Medical Registration Specialist         15         0.3%           Motor Vehicle Technology         26         0.6%	Instrumentation And Control	17	0.4%
Louisiana Transfer Associate of Arts         78         1.7%           Marine/Maintenance Electronic Apprentice         -         -           Massage Therapy         15         0.3%           Medical Coding         41         0.9%           Medical Laboratory Technician         36         0.8%           Medical Registration Specialist         15         0.3%           Motor Vehicle Technology         26         0.6%	Logistics Technology	3	0.1%
Marine/Maintenance Electronic Apprentice         -         -           Massage Therapy         15         0.3%           Medical Coding         41         0.9%           Medical Laboratory Technician         36         0.8%           Medical Registration Specialist         15         0.3%           Motor Vehicle Technology         26         0.6%	Louisiana Transfer Associate of Science	83	1.8%
Massage Therapy         15         0.3%           Medical Coding         41         0.9%           Medical Laboratory Technician         36         0.8%           Medical Registration Specialist         15         0.3%           Motor Vehicle Technology         26         0.6%	Louisiana Transfer Associate of Arts	78	1.7%
Massage Therapy         15         0.3%           Medical Coding         41         0.9%           Medical Laboratory Technician         36         0.8%           Medical Registration Specialist         15         0.3%           Motor Vehicle Technology         26         0.6%	Marine/Maintenance Electronic Apprentice	-	-
Medical Coding410.9%Medical Laboratory Technician360.8%Medical Registration Specialist150.3%Motor Vehicle Technology260.6%		15	0.3%
Medical Laboratory Technician360.8%Medical Registration Specialist150.3%Motor Vehicle Technology260.6%		41	0.9%
Medical Registration Specialist150.3%Motor Vehicle Technology260.6%		36	0.8%
Motor Vehicle Technology 26 0.6%			
			0.6%
	Nuclear Medicine Technology		0.3%

Summe	or 2022	. r		
Head-			Number	%
count	<u>% of</u> Total		Change	Change
- COUIT	10tai	ŀ	-1	-100.0%
123	3.0%	lŀ	-3	-2.4%
14	0.3%	F	2	16.7%
24	0.6%	ŀ	1	4.3%
-	-	lŀ	-5	-100.0%
5	0.12%	ŀ	4	400.0%
18	0.4%	F	-7	-28.0%
240	5.8%	ŀ	38	18.8%
212	5.1%	ŀ	65	44.2%
4	0.1%	lŀ	4	100.0%
73	1.8%	ŀ	15	25.9%
1	0.0%	lŀ	-2	-66.7%
15	0.4%	ŀ	<u>-</u>	-6.3%
13	0.3%	ŀ	8	160.0%
6	0.1%	ŀ	-5	-45.5%
77	1.9%	ŀ	0	0.0%
19	0.5%	ŀ	-2	-9.5%
8	0.2%	ŀ	-4	-33.3%
49	1.2%	ŀ	9	22.5%
115	2.8%	ŀ	29	33.7%
58	1.4%	F	11	23.4%
42	1.0%	F	-2	-4.5%
4	0.1%	F	-2	-33.3%
13	0.3%	ŀ	-11	-45.8%
34	0.8%	lŀ	5	17.2%
1	0.02%		1	100.0%
-	-	lŀ	-1	-100.0%
7	0.2%	lf	3	75.0%
2	0.05%		2	100.0%
9	0.2%	lŀ	-1	-10.0%
25	0.6%	lf	5	25.0%
45	1.1%		2	4.7%
294	7.1%		-55	-15.8%
24	0.6%		-4	-14.3%
12	0.3%		-15	-55.6%
25	0.6%		6	31.6%
12	0.3%		6	100.0%
2	0.05%		0	0.0%
1	0.02%		-1	-50.0%
-	-		-	-
10	0.2%		-7	-41.2%
6	0.1%		3	100.0%
74	1.8%		-9	-10.8%
116	2.8%		38	48.7%
-	-		-	-
11	0.3%		-4	-26.7%
45	1.1%		4	9.8%
29	0.7%		-7	-19.4%
12	0.3%		-3	-20.0%
29	0.7%		3	11.5%
9	0.2%		-6	-40.0%

Number	%
Change	Change
-1	-100.0%
-3	-2.4%
2	16.7%
1	4.3%
-5	-100.0%
4	400.0%
-7	-28.0%
38	18.8%
65	44.2%
4	100.0%
15	25.9%
-2	-66.7%
-1	-6.3%
8	160.0%
-5	-45.5%
0	0.0%
-2	-9.5%
-4	-33.3%
9	22.5%
29	33.7%
11	23.4%
-2	-4.5%
-2	-33.3%
-11	-45.8%
5	17.2%
1	100.0%
-1	-100.0%
3	75.0%
2	100.0%
-1	-10.0%
5	25.0%
2	4.7%
-55	-15.8%
-4	-14.3%
-15	-55.6%
6	31.6%
6	100.0%
0	0.0%
-1	-50.0%
-	-
-7	-41.2%
3	100.0%
-9	-10.8%
38	48.7%
-	-26.7%
-4	
4	9.8%
-7	-19.4%
-3	-20.0% 11.5%
3	11.5%

# Enrollment Headcount Summer 2021-Summer 2022 by Major (Does Not Distinguish Active from Declared Majors)

	Summer 2021	
	Head-	% of
Major	count	Total
Nursing	976	21.7%
Occupational Therapy Assistant	45	1.0%
Ophthalmic Medical Assisting	1	0.02%
Paralegal Studies	3	0.1%
Paramedic	19	0.4%
Pastry Arts	8	0.2%
Pharmacy Technician	21	0.5%
Phlebotomy Technician	1	0.02%
Physical Therapy Assistant	82	1.8%
Polysomnographic Technology	10	0.2%
Practical Nursing	138	3.1%
Precision Machining	2	0.04%
Radiation Therapy	21	0.5%
Radiologic Technology	225	5.0%
Real Estate	14	0.3%
Residential Construction	3	0.1%
Respiratory Care Technology	53	1.2%
Science Laboratory Technology	18	0.4%
Surgical Technology	66	1.5%
Teaching (Gr 1-5)	43	1.0%
Veterinary Technology	50	1.1%
Visual Communication/Graphic Design	25	0.6%
Water Production Operator	1	0.02%
Web Programming	-	-
Web Site Designer	3	0.1%
Welding	17	0.4%
No Major Selected / Undecided	798	17.7%

Summe	Summer 2022		
Head-	% of		
count	Total		
745	17.9%		
30	0.7%		
1	0.02%		
8	0.2%		
11	0.3%		
4	0.1%		
11	0.3%		
-	-		
69	1.7%		
3	0.1%		
86	2.1%		
1	0.02%		
13	0.3%		
183	4.4%		
24	0.6%		
4	0.1%		
45	1.1%		
9	0.2%		
46	1.1%		
31	0.7%		
30	0.7%		
25	0.6%		
-	-		
1	0.02%		
1	0.0%		
29	0.7%		

782

18.8%

Number Change	% Change
-231	-23.7%
-15	-33.3%
0	0.0%
5	166.7%
-8	-42.1%
-4	-50.0%
-10	-47.6%
1	-
-13	-15.9%
-7	-70.0%
-52	-37.7%
-1	-50.0%
-8	-38.1%
-42	-18.7%
10	71.4%
1	33.3%
-8	-15.1%
-9	-50.0%
-20	-30.3%
-12	-27.9%
-20	-40.0%
0	0.0%
-	-
1	100.0%
-2	-66.7%
12	70.6%
-16	-2.0%

# Enrollment Headcount by Zip Code, Summer 2021-Summer 2022 (Top 25 Zip Codes in Summer 2022)

		Summ	er 2021
		Head-	% of
Area	Zip Code	Count	Total
Marrero	70072	312	6.9%
Harvey	70058	249	5.5%
Gretna	70056	205	4.6%
Lower Coast Algiers	70131	174	3.9%
Metairie, South of I-10	70001	183	4.1%
Mid-City	70119	153	3.4%
Lakefront/Gentilly	70122	180	4.0%
North Kenner	70065	234	5.2%
New Orleans East, Crowder	70126	152	3.4%
New Orleans East, Crowder to Wright Rd	70127	131	2.9%
West Metairie	70003	142	3.2%
Central Slidell, West of I-10	70458	105	2.3%
Westwego	70094	128	2.8%
Laplace	70068	122	2.7%
Bywater/Lower 9th Ward	70117	105	2.3%
Metairie/Bucktown	70005	96	2.1%
New Orleans East, Wright Rd. to I-510	70128	104	2.3%
Uptown	70115	98	2.2%
Harahan/Jefferson	70123	135	3.0%
East Slidell, to MS State Line	70461	111	2.5%
Algiers	70114	89	2.0%
Belle Chasse	70037	87	1.9%
West Slidell/Lacombe	70460	54	1.2%
Carrollton/Riverbend	70118	83	1.8%
North Metairie, Bonnabel to Suburban Canal	70002	72	1.6%
Other Louisiana Zip Codes		796	17.7%
Out of State/International		204	4.5%
Total		4504	100.0%

Summ	er 2022	Number	%
Head- Count	<u>% of</u> Total	Change	% Change
219	5.3%	-93	-29.8%
186	4.5%	-63	-25.3%
181	4.4%	-24	-11.7%
133	3.2%	-41	-23.6%
125	3.0%	-58	-31.7%
122	2.9%	-31	-20.3%
122	2.9%	-58	-32.2%
120	2.9%	-114	-48.7%
104	2.5%	-48	-31.6%
98	2.4%	-33	-25.2%
96	2.3%	-46	-32.4%
93	2.2%	-12	-11.4%
92	2.2%	-36	-28.1%
91	2.2%	-31	-25.4%
83	2.0%	-22	-21.0%
82	2.0%	-14	-14.6%
81	1.9%	-23	-22.1%
77	1.9%	-21	-21.4%
72	1.7%	-63	-46.7%
71	1.7%	-40	-36.0%
70	1.7%	-19	-21.3%
66	1.6%	-21	-24.1%
65	1.6%	11	20.4%
63	1.5%	-20	-24.1%
62	1.5%	-10	-13.9%
1343	32.3%	547	68.7%
242	5.8%	38	18.6%
4159	100.0%	-345	-7.7%

# Enrollment Headcount by Parish, Summer 2021-Summer 2022 (Top 10 Parishes in 2022)

	Summer 2021	
	Head-	<u>% of</u>
Parish	Count	Total
Orleans	1482	32.9%
Jefferson	1436	31.9%
St. Tammany	437	9.7%
East Baton Rouge	85	1.9%
St. Charles	159	3.5%
St. John	109	2.4%
Plaquemines	83	1.8%
Tangipahoa	86	1.9%
Terrebonne	60	1.3%
St. Bernard	74	1.6%
Other Louisiana Parishes	289	6.4%
Out of State/International	204	4.5%
Total	4504	100.0%

Summer 2022		
Head-	% of	
Count	Total	
1320	31.7%	
1221	29.4%	
403	9.7%	
134	3.2%	
128	3.1%	
98	2.4%	
70	1.7%	
66	1.6%	
53	1.3%	
52	1.3%	
372	8.9%	
242	5.8%	
4159	100.0%	

Number Change	% Change
-162	-10.9%
-215	-15.0%
-34	-7.8%
49	57.6%
-31	-19.5%
-11	-10.1%
-13	-15.7%
-20	-23.3%
-7	-11.7%
-22	-29.7%
83	28.7%
38	18.6%
-345	-7.7%

### **Suggested Citation**

End of Semester Enrollment Report, Summer 2022 Semester. Office of Research and Planning, Delgado Community College.

#### **Content Contact**

Shawn Loht, Ph.D.
Research Manager, Office of Research and Planning <a href="mailto:sploht@dcc.edu">sploht@dcc.edu</a>

### Office Web Page

https://www.dcc.edu/administration/offices/research/institutional-research/default.aspx